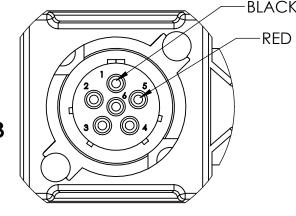
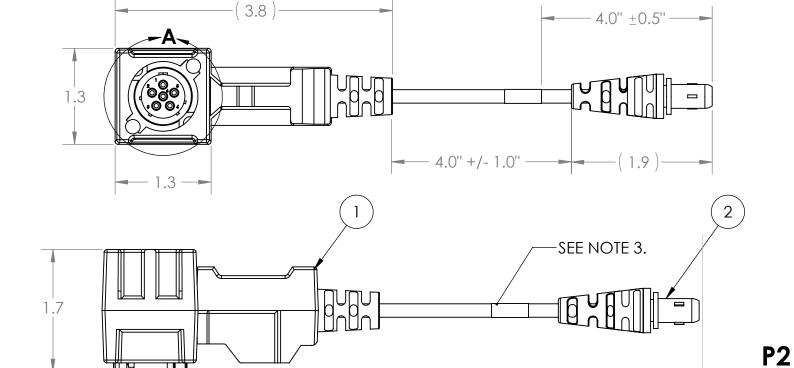
-BLACK

DETAIL A SCALE 2:1.3





REV	DATE	DESCRIPTION OF CHANGE	ENG
В	8/5/19	UPDATED TOLERANCE ON LENGTH	TC

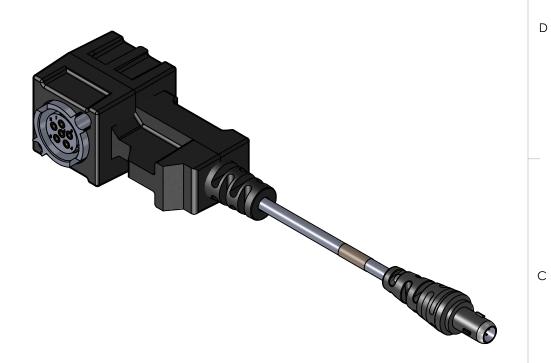


	TABLE 1. WIRE RUN LIST						
P1 (ITEM 1)	COLOR	P2 (ITEM 2)					
5	RED	1					
1	BLACK	2					

BILL OF MATERIALS								
ITEM NO.	PART NUMBER	QTY	NAME	COMMENTS				
1	BA5590FC	1	BA-5590 FEMALE CONNECTOR	SUPPLYNET FURNISHED				
2	807-309-06ZNU6-6PY	1	CONNECTOR	GLENAIR PN				
3	182C-V02B	12.0"	WIRE 2C 18AWG .20(5MM)OD					

				PAR	T NUMBI	ER: SN-83	35	
UNLESS OTHERWISE SPECIFIED:		NAME	DATE	Cun	nlııNot	706 EXECUTIVE BI	LVD.	
DIMENSIONS ARE IN: INCHES	DRAWN	RJB	08/20/13	anhhiduei		VALLEY COTTAGE. NY 10989)
TOLERANCES: .XX: ± 0.03 .XXX: ± 0.005	CHECKED	RJB	08/20/13	TITLE:				
ANGULAR: .X°: 1° .XX°: 0.5° BREAK EDGES: .005020 FILLETS: .005020	COMMENTS:	:		BB5590 CONFORMAL BATTERY ADAPTOR TO				
SUFACE FINISH: GEOMETRIC TOLERANCING PER: ASME Y14.5 -2009	PROPRIETARY AND CONFIDENTIAL THE INFORMATION CONTAINED IN THIS DRAWING IS THE SOLE PROPERTY OF SUPPLYNET, INC. ANY REPRODUCTION		GLENAIR PLUG. SIZE DWG. NO. REV					
material: See drawing notes	IN PART OR AS A WHOLE WITHOUT THE WRITTEN PERMISSION OF SUPPLYNET INC. IS PROHIBITED.		B SN-835 E			В		
FINISH: SEE DRAWING NOTES								
DO NOT SCALE DRAWING	DO NOT SCALE DRAWING CAGE CODE: 1HJX9					T 1 OF 1		

NOTES:

1) SOLDERING IAW IPC-J-STD-001 CLASS II AS APPLICABLE.
2) CABLE ASSEMBLIES TO BE TESTED 100% FOR CONTINUITY, SHORTS, AND INSULATION RESISTANCE (250 VDC @ 100MOHM MINIMUM).
3) IDENTIFICATION: IDENTIFY ON THE PART THE FOLLOWING INFORMATION FOR EACH PART DELIVERED. UOS PART MARKING ON WIRE IS PROHIBITED.

PN: SN-835 REV X (REV MARKING PER PO) CAGE CODE: 1HJX9

P1

DATE OF MFGR: MM/YY

USE ADHESIVE LABEL, WHITE WITH BLACK FONT.

4) SUPPLYNET FILE NUMBER SN0160

5) MANUFACTURE AND INSPECT IAW IPC/WHMA A-620 CLASS 2.

6) WIRE PER TABLE 1.