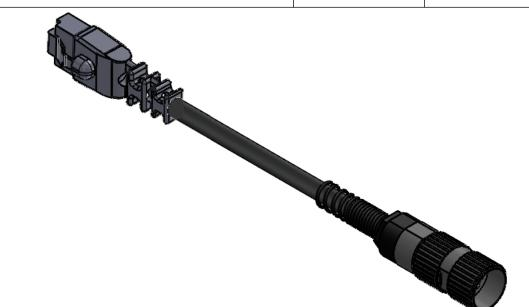
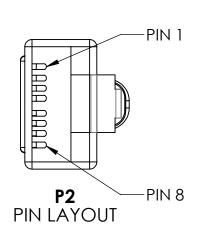
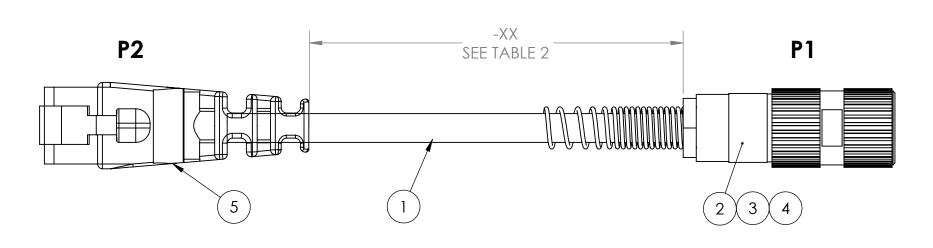
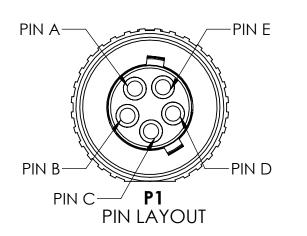
	TABLE 2: WIRE LEN	NGHT LIST
-XX	LENGTH IN FEET	TOLERANCE
-01	1	+1.0", -0.0"
-03	3	+2.0", -0.0"
-06	6	+4.0", -0.0"
-12	12	+6.0", -0.0"
-15	15	+6.0", -0.0"
-16	16	+6.0", -0.0"
-20	20	+6.0", -0.0"
-25	25	+6.0", -0.0"
-30	30	+18.0"0.0"

	REVISIONS						
REV.	DESCRIPTION	DATE	APPROVED				
F	UPDATED PART NUMBER ON RESISTORS BOM #5, #6	8/26/20	TC				
G	Updated DWG format, Updated BOM, Updated Notes	6/9/23	DR				
Н	ADDED HOODED RJ45	11/30/23	CWA				









REF. NUMBER: SN0382

NO	LEC.
	பட்.

WIRING SHALL BE DONE IN ACCORDANCE WITH TABLE 1 WIRE RUN LIST.
PACKAGING: EACH COMPLETED ASSEMBLY SHALL BE PLACED INTO A ZIP-POLY BAG AND MARKED PER SN-STD-LBL.
SOLDERING: IAW IPC-J-STD-001 CLASS 2 AS APPLICABLE
ASSEMBLY TO BE 100% TESTED FOR SHORTS, CONTINUITY, AND JACKET RESISTANCE (250V @ 100MOHM MIN.)
MANUFACTURE AND INSPECT IAW IPC/WHMA A-620 CLASS 2.

UNLESS OTHERWISE SPECIFIED:		NAME	DATE	Supply		ııNot	DESIG	N EERIN	G
DIMENSIONS ARE IN: INCHES	DRAWN	TC	10/21/15	anhhiduei			MANUFACTURING		
TOLERANCES: .XX: ± 0.03 .XXX: ± 0.005	CHECKED	RJB	10/21/15	TITLE:					
ANGULAR: .X°: 1° .XX°: 0.5° BREAK EDGES: .005020 FILLETS: .005020 SUFACE FINISH:	COMMENTS:			U-229/U TO RJ45 (M) WAV CABLE					
3017(CETHASTI.	PROPRIETARY		-		•	•	<i></i>		
GEOMETRIC TOLERANCING PER: ASME Y14.5 -2009	THE INFORMATION CONTAINED IN THIS DRAWING IS THE SOLE PROPERTY OF SUPPLYNET, INC. ANY REPRODUCTION		SIZE	DWG				REV	
MATERIAL: SEE DRAWING NOTES		IN PART OR AS A WHOLE WITHOUT THE WRITTEN PERMISSION OF SUPPLYNET INC. IS PROHIBITED.		B SN-104			15-XX H		
FINISH: SEE DRAWING NOTES					J	711 1040 777		• •	
DO NOT SCALE DRAWING	CAGE CO	ODE: 1	HJX9	SCAI	LE: NA	WEIGHT:		SHEET	1 OF 1